


TRADE INDICATORS OF PARAGUAY

February 2024



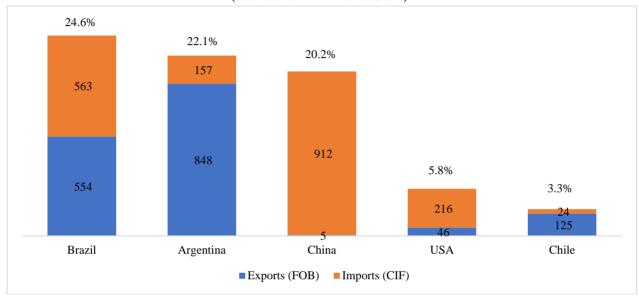
Source: General Directorate of Trade Policy and Integration – Department of Commerce Strategies, based on data reported by the Central Bank of Paraguay

Note: (*) Total trade (exports expressed in FOB + imports expressed in CIF)



Top trading partners of Paraguay

January-February 2024
Share in total trade
(Numbers in millions USD)



Source: General Directorate of Trade Policy and Integration – Department of Commerce Strategies, based on data reported by the Central Bank of Paraguay

Top import and export partners of Paraguay

January-February 2024



Source: General Directorate of Trade Policy and Integration – Department of Commerce Strategies, based on data reported by the Central Bank of Paraguay

Top traded products

January-February 2024

Exports (in millions) USD FOB	2023	2024	Percent change
Soy	273	681	149.4
Electricity (hydropower) ¹	233	267	14.6
Beef (frozen)	97	126	30.3

Imports (in millions) USD CIF	2023	2024	Percent change
Telephone devices	327	348	6.6
Petroleum	358	299	-16.6
Electric machines and devices	80	95	19.3

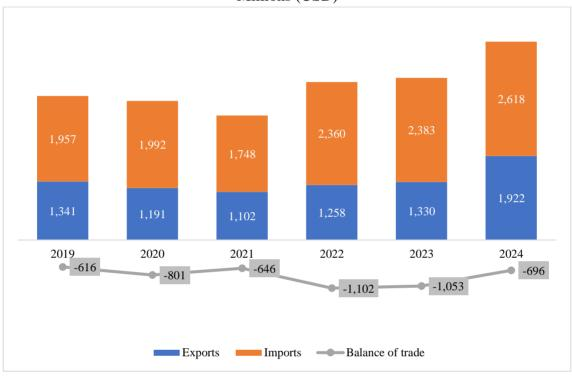
Source: General Directorate of Trade Policy and Integration – Department of Commerce Strategies, based on data reported by the Central Bank of Paraguay

¹ 100% of electric power generated and sold by Paraguay comes from its hydraulic power plants.



Overall trade detailed series

January-February 2019-2024 Millions (USD)



Source: General Directorate of Trade Policy and Integration – Department of Commerce Strategies, based on data reported by the Central Bank of Paraguay

Notes:

- (*) Exports expressed as FOB value
- (**) Imports expressed as CIF value



Viceministerio de Economía y Planificación Summary of the Paraguayan International Trade

Exports (FOB)

- January-February 2024: USD 1.9 billion
- January-February 2023: USD 1.3 billion
- Growth in value: USD 593 million
- Growth in percentage: 44.6%

Countries or trade blocs that mostly impacted on exports growth

- MERCOSUR (USD 563 millon)
- ASEAN (USD 30 million)

Products which mostly impacted on exports outcome

- Soy (USD 408 million)
- Soy flour (USD 66 million)

Source: General Directorate of Trade Policy and Integration – Department of Commerce Strategies, based on data reported by the Central Bank of Paraguay

Imports (CIF)

- January-February 2024: USD 2.6 billion
- January-February 2023: USD 2.3 billion
- Growth in value: USD 235 million
- Growth in percentage: 9.9%

Countries or trade blocs that mostly impacted on imports growth

- ASEAN (USD 91 million)
- China (USD 77 million)

Products which mostly impacted on imports outcome

- Electric machines and devices (USD 45 million)
- Insecticides (USD 24 million)

Source: General Directorate of Trade Policy and Integration – Department of Commerce Strategies, based on data reported by the Central Bank of Paraguay